

ASI gained by 0.36% UPDCREIT traded 28% of its total shares outstanding

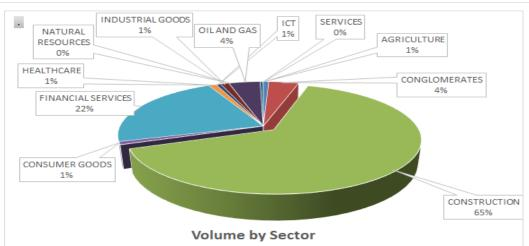
	Market Returns	Today	Previous	% Change
1	NSE-ASI	40,295.95	40,150.78	0.36%
1	Market Capitalization (N'trn)	21.07	20.99	0.38%
ŵ	Volume Traded (million)	1166.430	335.700	247.46%
1	Market Turnover (NGN'mn)	7,969.94	2,489.74	220.11%
-	Gainers/Losers	25g/17l	25g/23l	-

Sector report	Today
NSE 30	0.06%
NSEBNK10	0.19%
NSECG	0.46%
NSEOILG5	0.85%
NSEINS10	-0.72%

NSEASI RETURN	Date	
Day change	0.36%	1/12/2021
Week to date	0.06%	1/11/2021
Mtd	0.06%	' '
YTD	0.06%	1/8/2021
Yr High	41147.39	1/7/2021
Yr Low	40120.22	1/6/2021

Date	Days	NSEASI	%Change V	olume(m)	Value(NGN m)	Gainers	Losers
1/12/2021	Tuesday	40,295.95	0.36%	1166.43	7,969.94	25	23
1/11/2021	Monday	40,150.78	0.08%	335.70	2,489.74	25	23
1/8/2021	Friday	40,120.22	-1.16%	333.31	3,648.23	23	14
1/7/2021	Thursday	40,590.85	0.31%	2133.50	7,509.46	23	14
1/6/2021	Wednesday	40,465.15	0.17%	249.54	2,184.18	16	15





Atlass Portfolio: Daily Market Report

- → Trading activities closed positive as NSE ASI appreciated by 0.36% NIGERINS led 27 Gainers as against 17 Losers led by OANDO at the end of today's trade.
- → UPDCREIT traded 52% of total market value of the day. The volume traded represented 28% of its Sahares Outstanding

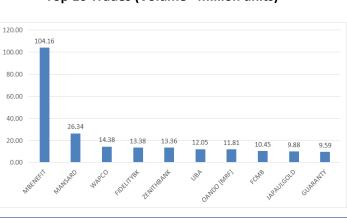




Top 10 Gainers, 25 gainers

Returns Profile					
Ticker	Pclose	Close	%Change		
MBENEFIT	0.3	0.33	10.00%		
NASCON	14.5	15.95	10.00%		
NIGERINS	0.2	0.22	10.00%		
OMATEK [DWL]	0.2	0.22	10.00%		
ARDOVA	17.95	19.7	9.75%		
NCR	1.96	2.15	9.69%		
CHIPLC	0.31	0.34	9.68%		
MANSARD	1.15	1.26	9.57%		
JAPAULGOLD	1.06	1.16	9.43%		
LASACO	0.36	0.39	8.33%		

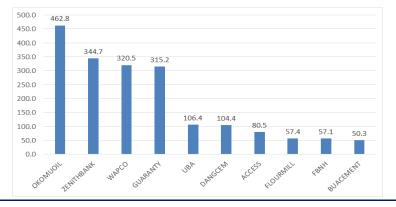
Top 10 Trades (Volume - million units)



Top 10 Losers, 17 Losers

Returns Profil	е		
Ticker	Pclose	Close	%Change
OANDO [MRF]	3.7	3.5	-5.41%
DEAPCAP [DWL]	0.21	0.2	-4.76%
UAC-PROP [BLS]	0.84	0.8	-4.76%
COURTVILLE	0.23	0.22	-4.35%
CORNERST	0.62	0.6	-3.23%
STERLNBANK	2.01	1.95	-2.99%
ABCTRANS	0.35	0.34	-2.86%
FTNCOCOA [RST]	0.7	0.68	-2.86%
NPFMCRFBK	1.75	1.72	-1.71%
UBA	8.9	8.8	-1.12%

Top 10 Trades (value NGN'mn)



Atlass Portfolio: Daily Market Report

Contact Information

Investment Research

research@atlassportfolios.com

in fo@atlass port folios.com

Website: https://atlassportfolios.com/